



Potential of Trapped Ion Mobility combined with LC-HRMS in Food Authenticity Studies

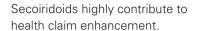
Identification and Characterization of Secoiridoids Isomers found in Greek Extra Virgin Olive Oil (EVOO)


The work described in this application note results from a productive collaboration between Prof. Nikolaos Thomaidis' group at the National and Kapodistrian University of Athens and Bruker.

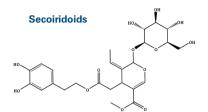
A special mention should go to Sofia Drakopoulou who undertook this study and was awarded 'Best Poster Award at RAFA 2019'. Olive oil has known health benefits and this study elucidates the characterization and identification of stereochemical isomers associated with the health claim through the use of the powerful technique trapped ion mobility spectrometry.

Keywords: olive oil authenticity, characterization of secoiridoids, trapped ion mobility spectrometry, timsTOF, PASEF

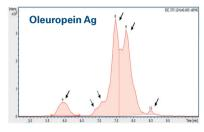
Introduction

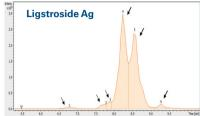






EVOOs, rich in PCs, (Hyd. and its derivatives) contribute to health protection (EU Reg. 432/2012).





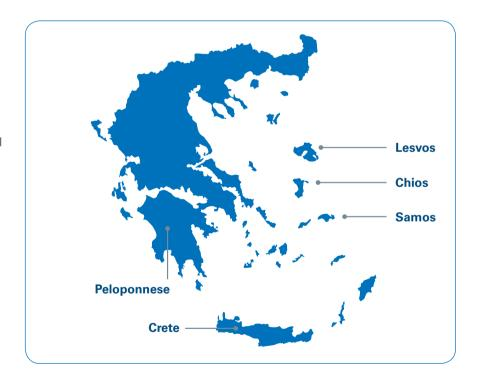
Different isomeric peaks are detected

Scope

- Separation of isomeric compounds, crucial in olive oil health claim.
- Isomers identification.
- Discrimination of olive oil samples from different agricultural backgrounds (variety, geographical origin).

Samples

- 48 samples of Koroneiki variety from 3 different geographical origins in Greece (Peloponnese, Lesvos, Crete).
- 33 samples of 5 different Greek varieties: Koroneiki, Kolovi, Adramytiani (Lesvos), Chiotiki (Chios), Thrumba (Samos).

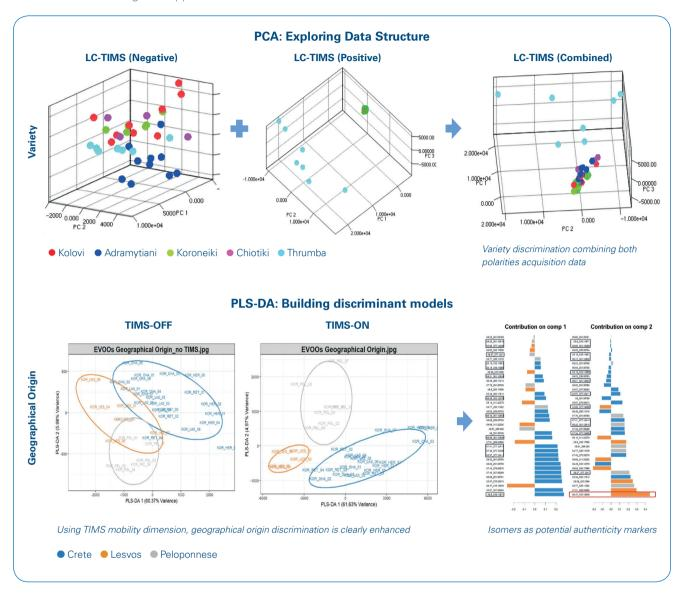


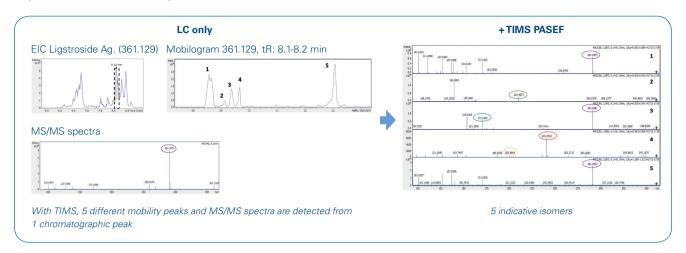
Materials and Methods

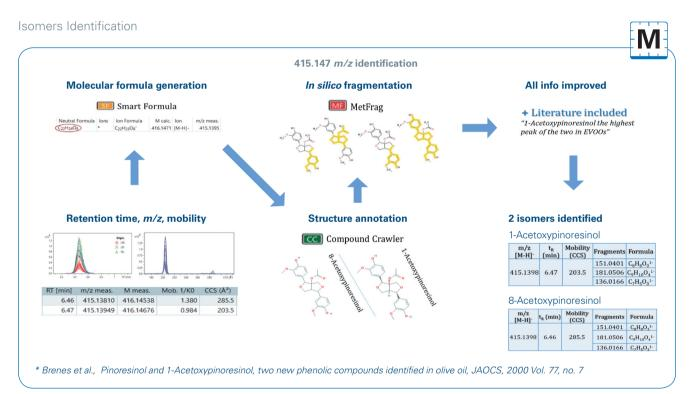


Results and Discussion

Discrimination - Untargeted Approach







Acknowledgement

We acknowledge support for the olive oil sampling by the projects: "Emblematic Action, The Olive Road" and "Novel wide-scope research for the promotion of N. Aegean olive oil and olive products through the designation of their unique characteristics and bioactive content"

Conclusions

- The extra dimension of ion mobility enabled the separation of isomeric compounds
- Large amount of chemical information retrieved (t_R, m/z, CCS) using non-targeted data extraction
- Identification of unknown compounds was achieved, applying a structure elucidation-aimed workflow
- Application of chemometric tools (PCA, PLS-DA) for EVOOs variety and geographical origin discrimination





Learn More

Are you looking for further information?

Check out the link or scan the QR code for more details.

www.bruker.com/timsTOF



For Research Use Only. Not for Use in Clinical Diagnostic Procedures.

Bruker Daltonics GmbH & Co. KG

Bremen · Germany Phone +49 (0)421-2205-0 **Bruker Scientific LLC**

Billerica, MA · USA Phone +1 (978) 663-3660