



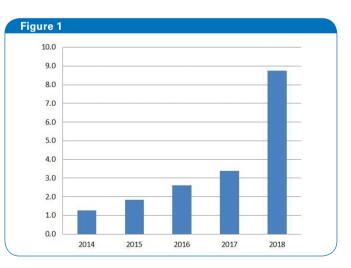
# NMR in Pharma: Application of Data Integrity Principles

lan Clegg, Regional Market Manager Bruker BioSpin

Data Integrity (DI) principles are important to all those who generate, or use data because they underpin confidence in the data obtained and also in any conclusions drawn. Whatever the setting it is important, for example, to ensure that data has been obtained correctly by suitably qualified personnel using calibrated and maintained instruments and that the data has been stored in its raw form as well as with the metadata that unambiguously describes how it has been processed.

Within the Pharma sector, the principles of DI have special status due to the fact that adherence is mandated by the industry regulators but primarily because the underlying reason is that non-adherence can lead to the loss of efficacy of pharmaceutical products and/or can cause its safety profile to be compromised: both these possibilities have serious negative consequences for patients.

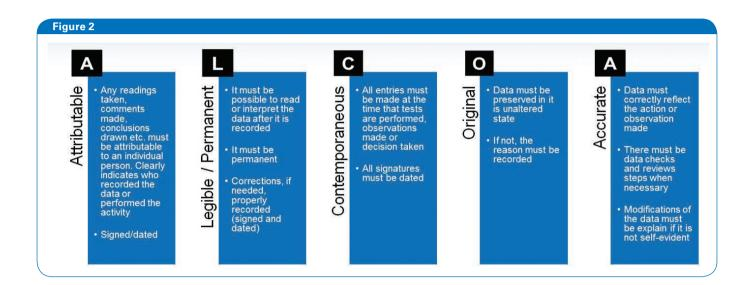
It is clear that DI principles are routinely applied to all scientific instruments that are employed within this sector. Despite some notable exceptions (especially the well-established use of NMR to determine the potency of reference materials<sup>1</sup> as well as the widely employed process of structural elucidation / verification), NMR has tended not to be involved too directly in late stage pharmaceutical development and manufacture. The requirement to adhere to the



principles of DI have therefore been relatively infrequent. However, this position is set to change due in part to the significant recent interest in applications such as qNMR for the determination of potency of finished products. Also, adherence to DI principles seems to be a strong general focus of the regulatory agencies recently: an analysis of warning letters issued by US FDA<sup>2</sup> is shown in Figure 1. This figure shows the percentage of all warning letters issued during each year (Jan to early Aug, for 2018) that contain at least one specific finding about non-compliance with DI principles. The steady increase of the years is obvious, and overall it is clear that NMR applications will increasingly be scrutinised for adherence to DI principles.

An NMR method follows the generic stages of acquisition of an FID, followed by a Fourier transform then baseline correction etc. are performed and finally, resonance peaks are integrated and a result is calculated. This is the same as other techniques, for example a Mid-IR method follows the stages of acquisition of an interferogram, followed by a Fourier transform, then baseline correction etc. are performed and finally, absorbance peaks are integrated and a result is calculated. It is clear therefore that from the point of view of DI principles, NMR is identical to other analytical techniques.

There are several sets of relevant regulations and standards for example from the MHRA<sup>3</sup> and the FDA<sup>4</sup>. The acronym ALCOA (Figure 2) and its derivative ALCOA+ are well known and serve as a useful summary of the principles.



#### **Data Integrity Implementation**

Examples of methods by which a pharmaceutical company who uses NMR in GxP environments can show that they adhere to the principles of DI are shown in a series of figures, which in turn are drawn from existing Bruker software programs: Figure 3 shows how GxP supportive features are enabled. Once a user takes the conscious decision that they are operating under GxP and the software is installed then the configuration cannot be undone. This feature underpins most of the principles of ALCOA.

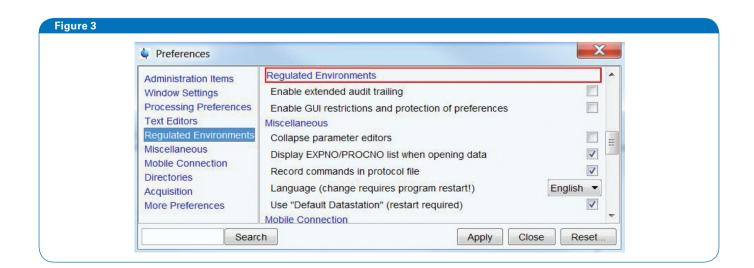


Figure 4 shows how datasets are locked post acquistion and this feature illustrates compliance with principle of "Original".

🖕 Bruke	er TopSpin 4.0.1 on NBCOV01-277 as Anna.Codina	
=	Process Analyse Applications Manage	BB () ? DRUKER
2D	ectrogmeter - P Security - <u>Commands</u> - *2	
lockda	taset	

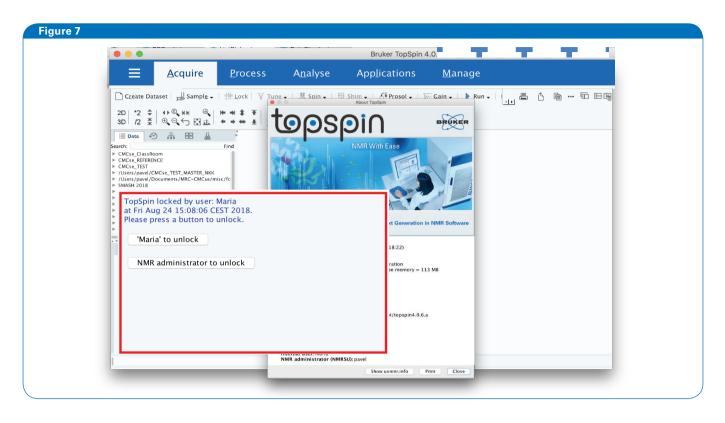
Figure 5 shows a brief example of an audit file. During operation in GxP mode, information is continually being added to this file and it supports the principles of Attributable (since, the user is clearly indicated) and time stamps support the principle of "Contemporaneous". Additionally, this audit file is protected by a MD5 checksum.

##TITLE= Audit trail, TOPSPIN Version 3.5.a							
##JCAMPDX= 5.01							
##ORIGIN= Bruker BioSpin GmbH							
##OWNER= pavel	Audit Trail Repo	ert				BRUKER	
\$\$ c:\pavel\data\NKK/Quinidine_CMCse_June2011/1/pdata/1/auditp.txt						$\sim$	
##AUDIT TRAIL= \$\$ (NUMBER, WHEN, WHO, WHERE, PROCESS, VERSION, WHAT)	Dataset Name:			UCMCse_REFERENCE			
( 1,<2011-06-24 13:37:02.465 -0400>, <nmrsu>,<bh008110>,<go>,<topspin 3.0="">,</topspin></go></bh008110></nmrsu>	Created by: User:	Audit trail, TO payel	PSPIN Version 3.5.a				
<created by="" td="" zg<=""><td>Date:</td><td></td><td>41:55.0240 +0200</td><td></td><td></td><td></td></created>	Date:		41:55.0240 +0200				
started at 2011-06-24 13:36:14.729 -0400,	Consistency Check:	•		equisition: necessine:	<ul> <li>OK</li> <li>Invalid checksam</li> </ul>		
POWCHK enabled, PULCHK disabled,			R	aw Data Checksum:	checksum OK		
configuration hash MD5:	Acquired Data A	ulit I on	P	rocessing Data Checksum	Invalid checksum		
AA 31 EF 65 98 C3 D4 C2 22 21 F5 BF F1 DB 53 CD		96 e9 ed e1 df f2 s4 (	16 Re 32 18 90 14 ff 08				
data hash MD5: 64K		37.02.465 mm	0	WHERE	WHAT	Explanation	
62 CE 9D A5 16 7C 38 86 DA 3C C8 85 34 6F D6 FD>)		:37.02.465 mm	20	BH008110	created by zg , started at 2011-06-24 13:36:14.729-0400.	Acquisition	
( 2,<2011-10-26 20:56:49.504 +0200>, <bruker\pavel>,<rhe6428nb>,<proc1d>,<topspin 3.5.a="">,</topspin></proc1d></rhe6428nb></bruker\pavel>					, POWCHK enabled, PULCHK		
<start data="" of="" processing<="" raw="" td=""><td>Processed Data A</td><td>udit Log</td><td></td><td></td><td>unarica,</td><td></td></start>	Processed Data A	udit Log			unarica,		
efp LB = 0.3 FT_mod = 6 PKNL = 1 PHC0 = 22.57002 PHC1 = 2.40531 SI = 64K		Hash MD5: 26 0f 5a fd ac 85 20 7d cc 85 49 7c 66 2a 8b 61					
data hash MD5: 64K		WB	0	WHERE	WHAT	Explanation	
9D 75 5B 11 B1 FD 25 59 AC 15 D8 6A 94 E5 97 7E>)	1 2011-06-24 13	:37:02.465 mms	a	BH008110	created by zg started at 2011-06-24	Acquisition	
( 3,<2011-10-26 20:56:52.968 +0200>, <bruker\peter>,<rhe6428nb>,<proc1d>,<topspin 3.5.a="">,</topspin></proc1d></rhe6428nb></bruker\peter>					13:36:14.729 -0400, POWCHK enabled, PULCHK		
<abs absg="5&lt;/td"><td>2 2011-10-26 20</td><td>:56:49.504 BRI</td><td>KER/pavel</td><td>RHE6428NB</td><td>disabled, Start of raw data recessing</td><td>Exponential window mult. + FT +</td></abs>	2 2011-10-26 20	:56:49.504 BRI	KER/pavel	RHE6428NB	disabled, Start of raw data recessing	Exponential window mult. + FT +	
data hash MD5: 64K	+0200				. efp LB = 0.3 FT_mod = 6 PKNL = 1 PHC0 = 22.57002 PHC1	phase correction (1D)	
90 53 C3 BD 64 B9 9C 3C 23 CE 8D 9C F6 7D E1 E8>)	3 2011-10-26 20	-56-52 968 BRI	KER/peter	RHE6428NB	= 2.40531 SI = 64K abs ABSG = 5	Automatic baseline correction with	
##END=	+0200	and and				integration (1D)	

Figure 6 shows an example of robust user access control, and supports the more general requirement to clearly control access to the software system.

TonSpin 401
TopSpin 4.0.1 TopSpin 4.0.1 - Copyright (C) 2017 Bruker BioSpin GmbH
Installation directory: "C:/Bruker/TopSpin4.0.1"
Waiting for CodeMeter license valid until 2020-09-19 00:08:01 +0100
Password request
Please identify yourself
User ID = DS V
Password =
OK Cancel

Figure 7 shows an example of the spectrometer interface that has been locked by a user.



## Conclusions

In summary, it is anticipated that NMR systems and methods used within Pharma, will be the subject of significantly more scrutiny with respect to DI. Companies who employ this technology will be expected, for example, to show that there is robust user access control, that raw data sets are fully protected, that data treatment sequences are clearly available, that data outputs (e.g. spectra, and numerical outputs) accurately reflect what has happened. The brief series of vignettes presented in this paper are examples of how Bruker BioSpin software can help customers achieve compliance with principles of data Integrity.

Additionally, it will be expected the instruments have been properly qualified i.e. designed, installed, commissioned, operated and maintained... but the requirements for instrument qualification are an additional matter.

### **References:**

- Webster,G.K., and Kumar, S., Anal.Chem., 2014, 86, 11474-11480
- https://www.fda.gov/ICECI/EnforcementActions/ WarningLetters/. Accessed 22Aug18
- 3. MHRA Discussion Document on DI https://www. gov.uk/government/publications/guidance-ongxp-data-integrity. Accessed 22Aug18
- 4. FDA Reference Document on 21CFRpt11 https:// www.fda.gov/downloads/regulatoryinformation/ guidances/ucm125125.pdf. Accessed 22Aug18

#### www.bruker.com

Bruker BioSpin info@bruker.com