CCS-aware wide-scope target screening utilizing LC-TIMS-HRMS and a new heated ESI source -The answer to environmental and human biomonitoring challenges

Konstantina S. Diamanti¹; Reza Aalizadeh¹; Dimitrios E. Damalas¹; Georgios O. Gkotsis¹; Bob Galvin²; <u>Artem Filipenko³</u>; Carsten Baessmann⁴; Nikolaos S. Thomaidis¹

¹National and Kapodistrian University of Athens, Athens, Greece; ²Bruker UK Ltd., Coventry, United Kingdom; ³Bruker Daltonics, Billerica, MA; ⁴Bruker Daltonics GmbH & Co. KG, Bremen, Germany

Introduction

Thousands of chemicals are dispersed throughout the environment and may threaten ecosystems and health. Through environmental and human biomonitoring, the exposure to persistent, bioaccumulative and toxic substances can be assessed. Nowadays, various chemical classes can be reliably identified and quantified, thanks to target screening using high-resolution mass spectrometry coupled to chromatographic techniques. However, the sample complexity often results in high matrix effects and hampers the detection of compounds with low concentration (suppressing ionization efficiency of compounds below signal-to-noise ratio) Reliable detections are also prevented by the **complexity of MS/MS** data produced by data-independent acquisition (DIA) modes. Therefore, apart from the established target screening workflow (retention time, MS1 and MS2), a new technology is required to identify xenobiotics with high confidence.

Methods

Reference standard curves & standard addition curves at a wide concentration range

Spiked samples: biota (bird eggs) & human biospecimens (urine)



Sample preparation: Generic protocols for simultaneous extraction of semipolar to polar xenobiotics (e.g. pesticides and drugs)

Instrumentation: <u>LC-TIMS-QTOFMS</u> with optimized broad mass and mobility bbCID mode (DIA)



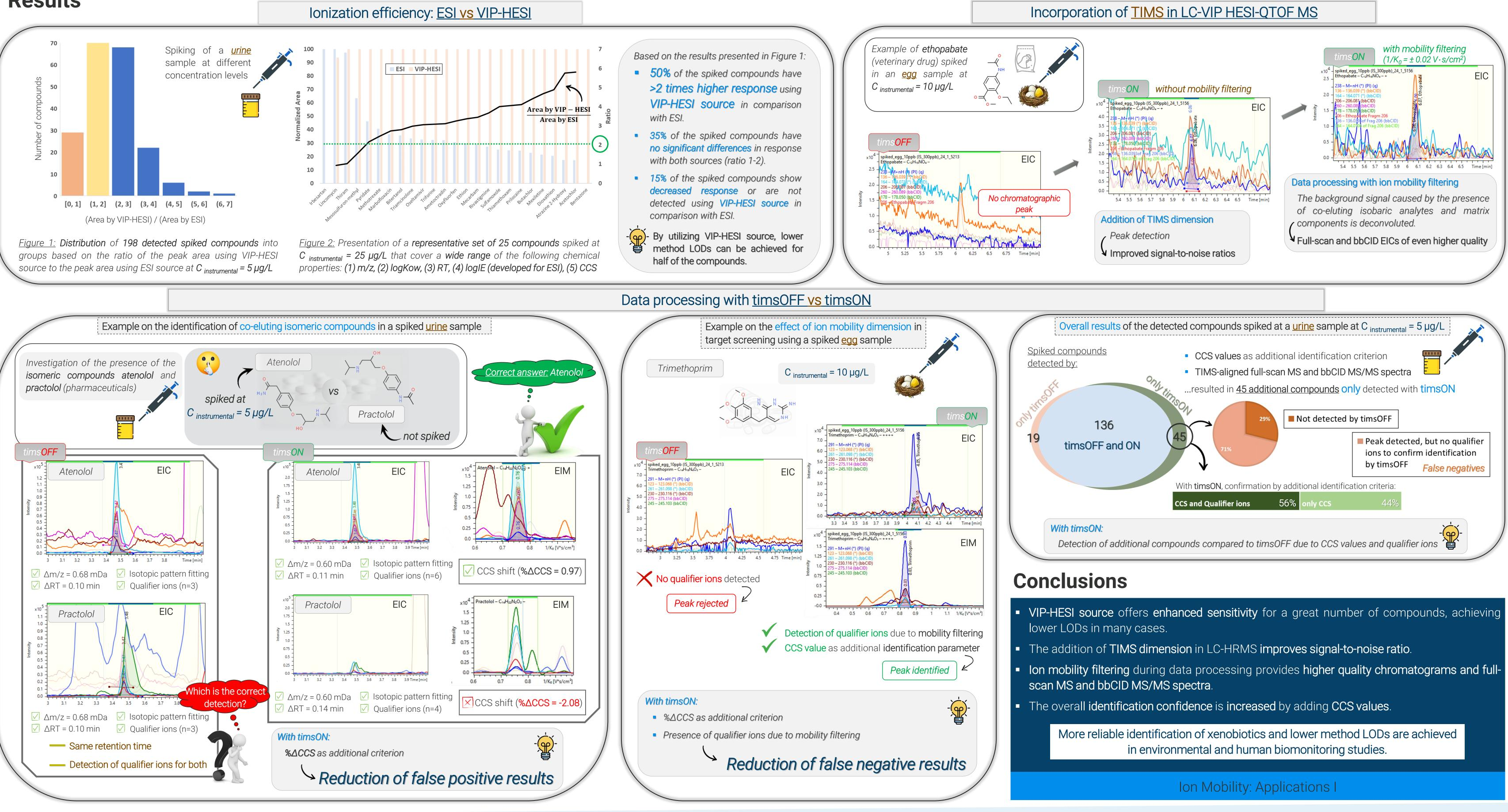
timsTOF Pro 2

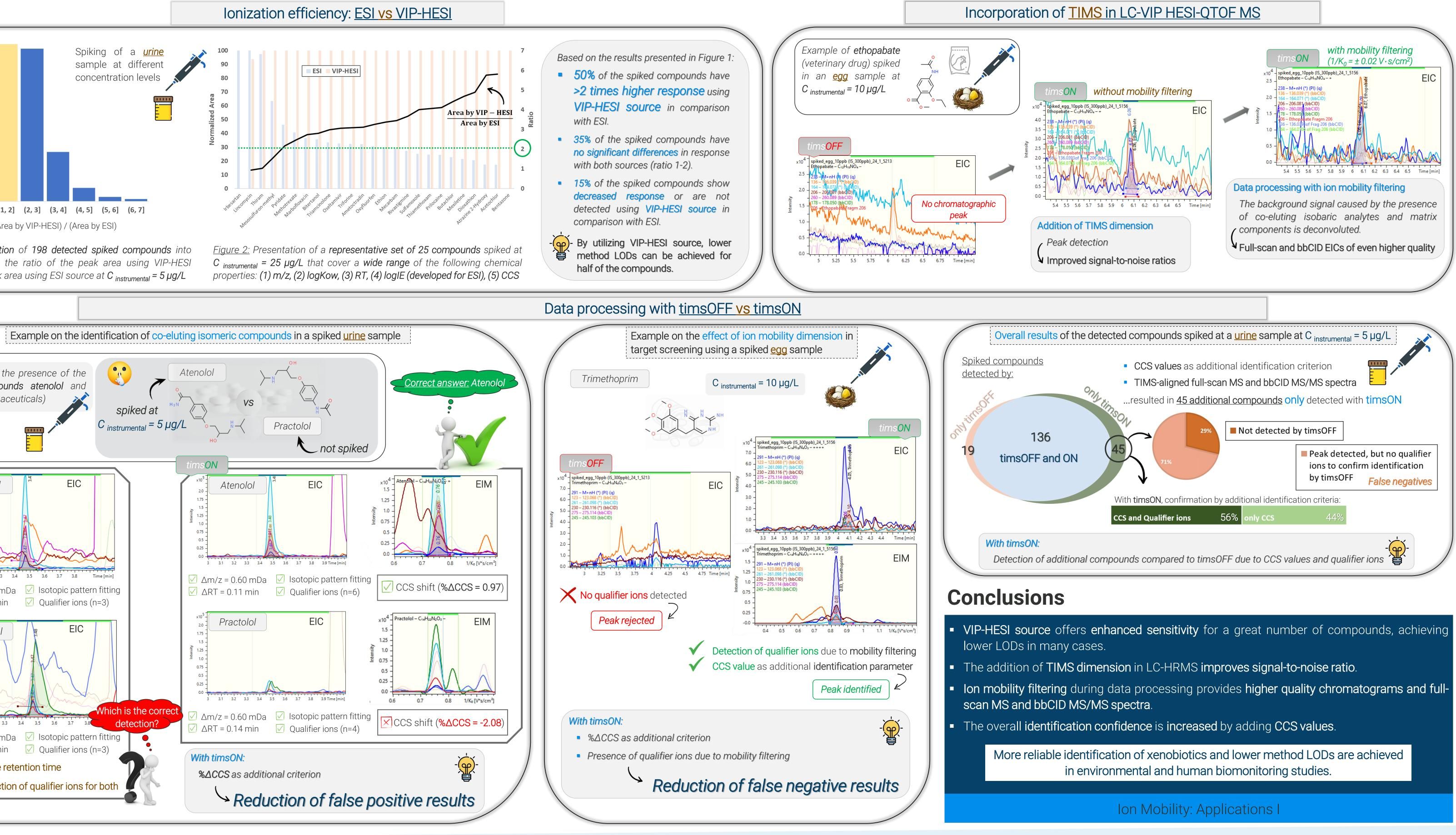


Data treatment: Targeted analysis using <u>TargetScreener 4D</u> platform for the screening of xenobiotics (precursor ion formula, RT, MS1 and MS2 qualifier ions, ion mobility- Version 2023 derived CCS values)




Results







HELLENIC REPUBLIC National and Kapodistrian University of Athens



_____ EST. 1837 _____