

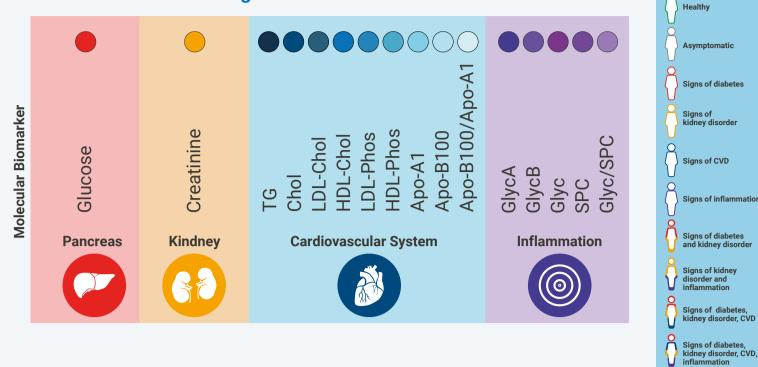
NMR CLINICAL RESEARCH SOLUTIONS

Molecular-Phenomics Multi-organ Risk Screen In PACS

Bruker's NMR based Post Acute COVID-19 Syndrome Product Solution: PhenoRisk PACS™ RuO*

Post-Acute COVID-19 Syndrome: A multi-organ Disease with **Heterogenous Signs and Symptoms**

More than 1 in 5 adult COVID survivors, thus millions of patients may suffer from post COVID conditions, also commonly known as Post Acute COVID syndrome (PACS). Post COVID condition involves damage to a variety of organ systems (e.g. lungs, heart, kidneys, pancreas), along with mental health impairment.



Risk for:

Multi-organ molecular Phenomics

SARS-CoV-2 infection causes a complex range of immunologically driven systemic effects, which manifest in multiple biochemical pathway disruptions, causing changes in the metabolic signature affecting multiple organs. A set of metabolites characterizes those changes: amongst other studying lipoprotein and small

molecules. In addition PhenoRisk PACS™ is used to quantify a set of composite signals for groups of glycoproteins (Glyc A and B) and phospholipids (SPC) which are either elevated or reduced in infection survivors indicating inflammation and cardiovascular disease risk. These analytes show excellent discrimination of SARS-CoV-2 / PACS patients from healthy or recovered individuals. PhenoRisk PACS™ is a RuO* solution for Bruker's standardized and automated Avance IVDr NMR platform*. Results are produced in less than 20 minutes from a single measurement and and may help researchers by providing a solution for in-depth characterization of pathomechanisms of SARS-CoV-2 potentially enabling multi-risk screening for organ dysfunction in a single laboratory test.



Molecular Phenotype Based on PhenoRisk PACS[™]

Results

Risk of diabetes

Risk of kidney disorder

Healthy

Legende: Secondary Disease

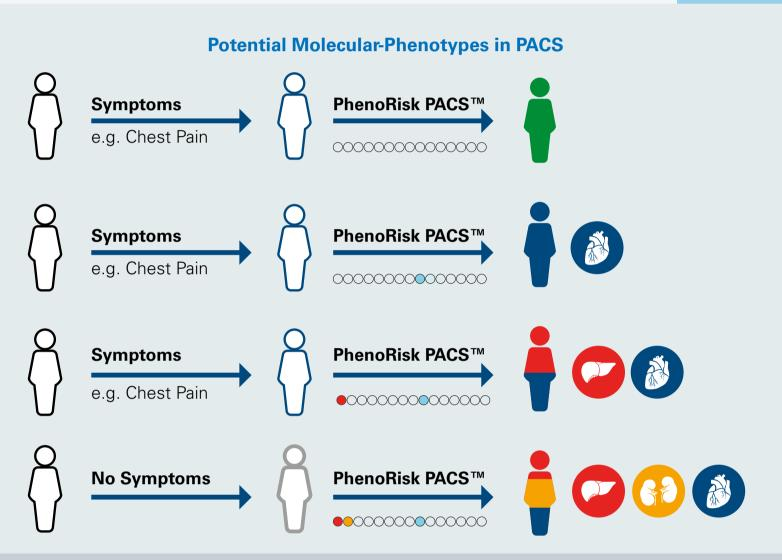
Pancreas

Kindney

Cardiovascula system

Inflammation

Phenotype Based on Symptoms

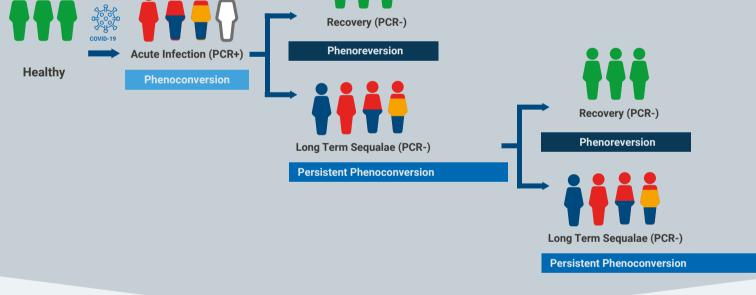


Phenoconversion and Phenoreversion in PACS

The SARS-CoV2 infection triggers metabolic phenoconversion, defined as transient or persistent systemic changes of the molecular signatures in human blood, which may also persist post-acute infection. This metabolomic phenoconversion correlates with PACS symptoms and is present during acute infection and up to months after the acute disease. In addition, a subsequent phenoreversion indicated by normalization of the metabolic signature and detected by PhenoRisk PACS™ may mark SARS-CoV-2. recovery associated with disease remission.

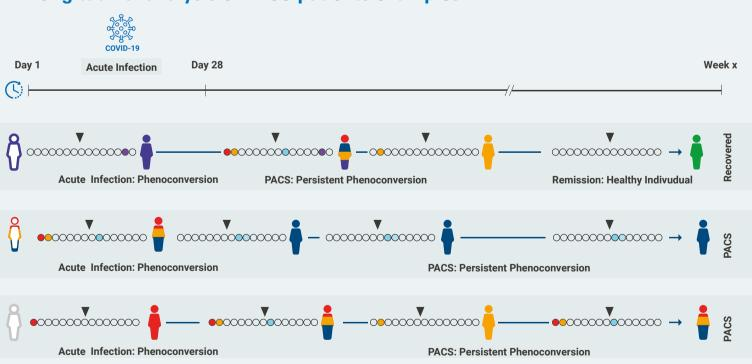


Week X



Personalized Molecular-Phenomics Multi-organ Risk Screen

The longitudinal molecular-phenomic monitoring^v allows the discrimination of SARS-CoV-2 / PACS patients from healthy or recovered individuals, may reveal disease progression but may also provide a measure of a patient's partial recovery, or of emerging chronic PACS risk.



Longitudinal analysis of PACS patients examples:

References

Kimhofer, T., Lodge, S., Whiley, L., et al.

Integrative Modelling of Quantitative Plasma Lipoprotein, Metabolic, and Amino Acid Data Reveals a Multiorgan Pathological Signature of SARS-CoV-2 Infection, J. Proteome Res. 2020; 19(11): 4442-4454.

Nicholson, J.K., Connelly, J., Lindon, J. C., and Holmes, E. Metabonomics: a platform for studying drug toxicity and gene function, Nature Reviews Drug Discovery. 2002; 1: 153-151.

Holmes, E., Wilson, I. D., Nicholson, J. K. Metabolic Phenotyping in Health and Disease. Cell. 2008; 134: 714-717.

Bruzzone, C., Bizkarguenaga, M., Gil-Redondo, R., et al. SARS-CoV-2 Infection Dysregulates the Metabolomic and Lipidomic Profiles of Serum, iScience, 2020; 23(10): 101645.

Lodge, S., Nitschke, P., Kimhofer, T., et al. NMR Spectroscopic Windows on the Systemic Effects of SARS-CoV-2 Infection on Plasma Lipoproteins and Metabolites in Relation to Circulating kines, J. Proteome Res. 2021; 20(2): 1382

Schmelter, F., Foeh, B., Mallagaray, A., et al. Metabolic markers distinguish COVID-19 from other intensive care patients and show potential to stratify for disease risk, MedRxiv, 2021.

Lodge, S., Nitschke, P., Kimhofer, T., et al.

Diffusion and Relaxation Edited Proton NMR Spectroscopy of Plasma Reveals a High-Fidelity Supramolecular Biomarker Signature of SARS-CoV-2 Infection, Anal. Chem. 2021; 93(8): 3976-3986.

Holmes, E., Wist, J., Masuda, R., et al.

Incomplete Systemic Recovery and Metabolic Phenoreversion in Post-Acute- Phase Nonhospitalized COVID-19 Patients: Implications for Assessment of Post-Acute COVID-19 Syndrome, J. Proteome Res. 2021; 20(6): 3315-3329.

> **Contact an expert** www.bruker.com



*Bruker NMR Instruments are for Research Use Only. Not for Use in Clinical Diagnostic Procedures.