
US HUPO 2023, P03.04

dia-PASEF for targeted proteomics: development of large-scale assay for quantitation of more than 500 proteins in human plasma sample




Stephanie Kaspar-Schoenefeld¹, Sebastian Mueller², Tejas Gandhi², <u>Sira Echevarria-Zomeno²</u>, Markus Lubeck¹, and Gary Kruppa¹

¹Bruker Daltonics GmbH & Co. KG, Bremen, Germany

²Biognosys, Schlieren, Switzerland

Introduction

dia-PASEF merges the benefits of DIA with the advantages of ion mobility in proteomics experiments making it an advantageous method to be integrated in a platform for large-scale biomarker studies without the need for in-depth method optimization. Here, we use dia-PASEF in combination with the PQ500 kit to develop a targeted quantitation assay for peptides in human plasma sample.



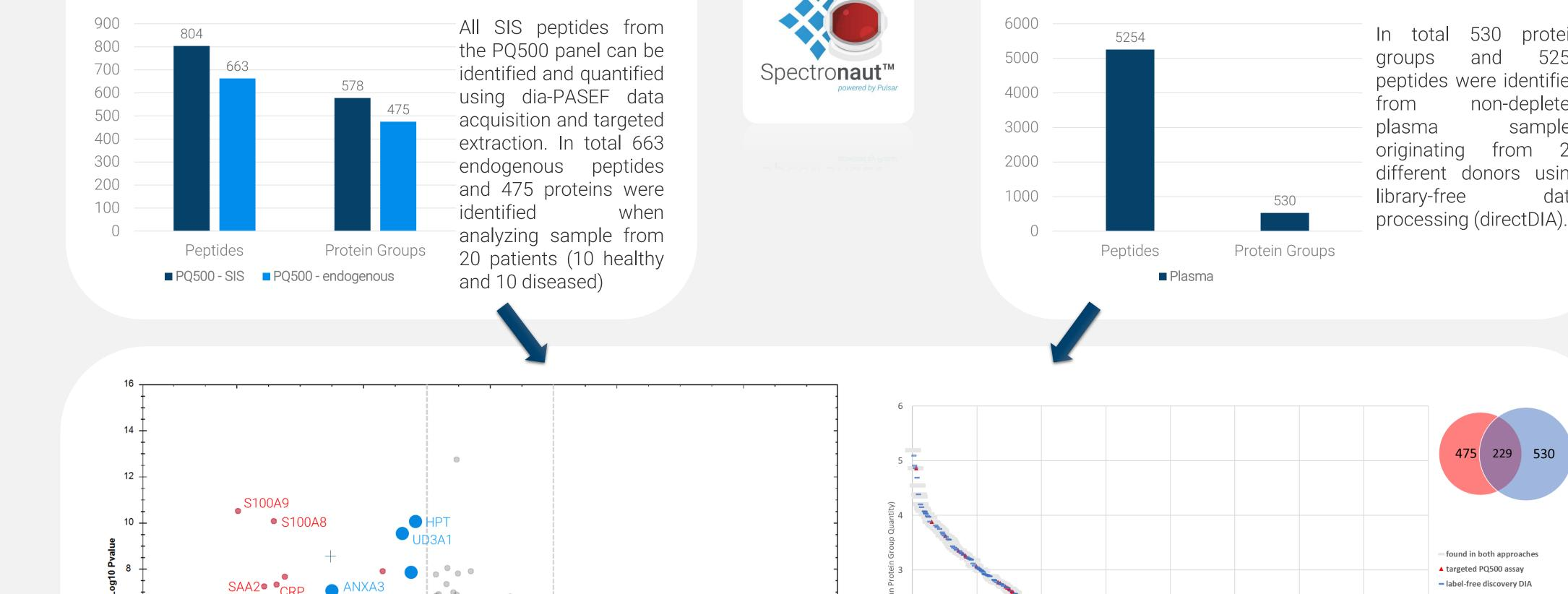
Data processing

Methods

Individual plasma samples were digested using the iST kit from PreOmics. The PQ500[™] kit (Biognosys) was prepared according to the manufacturer's instructions and spiked into the prepared digests. Tryptic peptides were separated on a 25cm C18 column (75µm x 1.9µm, Aurora, IonOpticks) using a nanoElute coupled to a timsTOF HT mass spectrometer via a CaptiveSpray ionization source using a 30-min acetonitrile (ACN) gradient. For the dia-PASEF acquisition, a window placement scheme consisting of 6 TIMS ramps with 3 mass ranges per ramp spanning from 300-1200 m/z and from $0.6-1.40 \ 1/K_0$ with a cycle time of 0.7 seconds, including one MS1 frame, was utilized. Data was processed in Spectronaut (v16, Biognosys) using an ion mobility annotated PQ500 library for targeted data extraction. The library-free directDIA workflow was used for discovery-based proteomics.

Targeted extraction PQ500 peptides

Detection of endogenous and SIS PQ500 peptides and proteins in plasma background



Discovery workflow using library-free directDIA data processing

530 protein

and 5254

non-depleted

samples

data

from 20

peptides were identified

different donors using

475 229 530

label-free discovery DI

In total

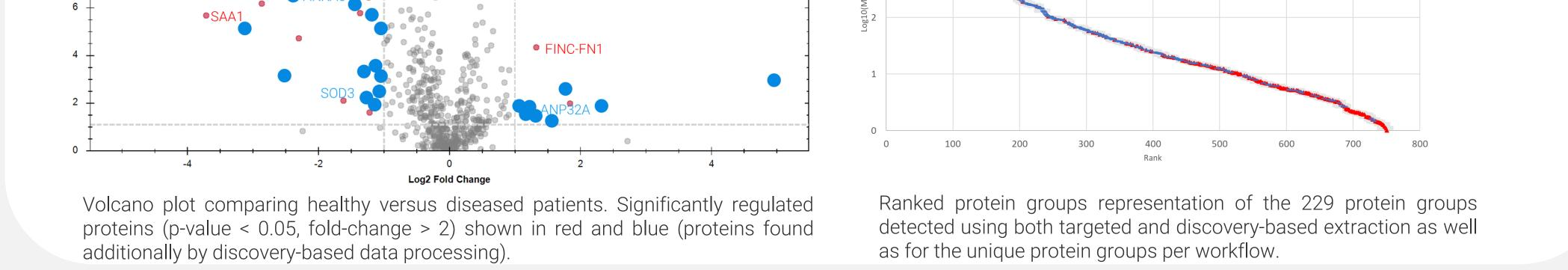
originating

library-free

Non-targeted extraction of plasma proteins and peptides

Results

Here, we developed a targeted quantitation assay for human plasma proteins using dia-PASEF. The major advantage of the approach is that there is no need for tedious method development as is typically required for targeted approaches like SRM and MRM. The assay was applied to a proof-of-concept study of non-depleted plasma samples from patients diagnosed with lung cancer. All 804 SIS peptides and 578 protein groups from the PQ500 panel could be detected. In total, 663 peptides and 463 protein groups were identified, covering around 80% of the PQ500 panel. Of those, 55 proteins were found to be significantly regulated (p-value < 0.05, change > 2). Three of the proteins (Fibronectin, fold Immunoglobulin lambda-like polypeptide 1, Immunoglobulin lambda-like 1 light chain) were detected to be higher abundant in healthy donors, whereas the remaining proteins showed significant



protein groups and 5254 peptides were identified during the experiment. Additional 26 protein groups were found to be significantly regulated, which were not part of the targeted assay. Among those, extracellular superoxide quantitation dismutase (SOD3) was found, which is known to be more highly expressed in tumor cells than in normal cells.

Summary

Our results show that the applied multiplexed approach has the upregulation in donors diagnosed with lung cancer. For example, potential to identify disease biomarkers in non-depleted plasma elevated plasma levels of serum amyloid A (SAA) proteins (SAA1 samples without in-depth expert knowledge by using a standard and SAA2) have been detected in patients diagnosed with lung proteomics workflow supported on the timsTOF platform. cancer. With dia-PASEF not only targeted peptides can be In our study we further evaluated and optimized the dia-PASEF monitored, but quantitation information of all detectable peptides is approach as it is less complex to set up and provides both targeted preserved. Data processing using directDIATM allows identification and non-targeted data extraction capabilities and quantitation without the need for library generation. In total 530

Overview large-scale Fig. quantitation of more than 500 proteins in human plasma

Conclusion

- Workflow for targeted quantitation in nondepleted human plasma using dia-PASEF was evaluated.
- The workflow eliminates tedious and timeconsuming method development.
- By using a data-independent approach

additional proteins not included in the target panel are measured and can be quantified resulting in a combination of targeted and discovery proteomics

timsTOF HT





